PIMCO Marketing Communication

Morningstar Rating™ ★ ★ ★ ★

Key Facts

Key Facts				
	Accumulation	Income		
Bloomberg Ticker	PIAHYIA	PIAHYII		
ISIN	IE00BGSXQQ02	IE00BJK9HS65		
Sedol	BGSXQQ0	BJK9HS6		
CUSIP	G7S11T648	G7110D106		
Valoren	45165905	46300553		
WKN	A2PAD0	A2PDZS		
Inception Date	14/02/2019	14/02/2019		
Distribution	-	monthly		
Unified Management Fee	0.65% p.a.	0.65% p.a.		
Fund Type	UCITS			
Portfolio Manager	Stephen Chang, Abhijeet Neogy, Mohit Mittal			
Total Net Assets	2.4 (USD in Billions)			
Fund Base Currency	USD			
Share Class Currency	USD			

Credit and Default Risk: A decline in the financial health of an issuer of a fixed income security can lead to an inability or unwillingness to repay a loan or meet a contractual obligation. This could cause the value of its bonds to fall or become worthless. Funds with high exposures to non-investment grade securities have a higher exposure to this risk. Currency Risk: Changes in exchange rates may cause the value of investments to decrease or increase. Derivatives and Counterparty Risk: The use of certain derivatives could result in the fund having a greater or more volatile exposure to the underlying assets and an increased exposure to counterparty risk. This may expose the fund to larger gains or losses associated with market movements or in relation to a trade counterparty being unable to meet its obligations. Emerging Markets Risk: Emerging markets, and especially frontier markets, generally carry greater political, legal, counterparty and operational risk. Investments in these markets may expose the fund to larger gains or losses. Liquidity Risk: Difficult market conditions could result in certain securities becoming hard to sell at a desired time and price. Interest Rate Risk: Changes in interest rates will usually result in the values of bond and other debt instruments moving in the opposite direction (e.g. a rise in interest rates likely leads to fall in bond prices). China InterBank Bond Market ("CIBM"): The fund may be exposed to liquidity risks, settlement risks, default of counterparties and market volatility associated with CIBM. In addition, the CIBM rules are new and still subject to further clarification and/or changes, which may adversely affect the fund's capability to invest

in the CIBM

PIMCO Asia High Yield Bond Fund

PERFORMANCE SUMMARY

The PIMCO Asia High Yield Bond Fund returned 2.63% (Institutional, Income shares net of fees) and 2.76% (Institutional, Accumulation shares net of fees) in May. Year-to-date the Fund has returned 8.11% (Institutional, Income shares net of fees) and 8.28% (Institutional, Accumulation shares net of fees).

- The J.P. Morgan Asia Credit Index returned 1.17% in May and spreads tightened by 9bps. In May, the high yield (HY) segment outperformed, returning 2.75% vs. 0.91% for the investment grade (IG) segment. Asia HY spreads tightened by 47bps over the month and Asia IG spreads tightened by 5bps. Asia HY's relative outperformance was driven by China property developers' bonds and relatively strong performance from frontier sovereigns such as Sri Lanka
- The J.P. Morgan Asia Credit Index's excess return was at 0.42% for May. The
 excess return for the IG and HY segment was at 0.15% and 2.03%,
 respectively

Contributors

- Credit selection within Asia HY corporates contributed to relative performance, notably due to China industrials and Hong Kong real estate
- Duration positioning contributed to relative performance

Detractors

- An underweight exposure to Sri Lanka sovereign credit detracted from relative performance
- Credit selection in India industrial credit detracted from relative performance, notably within metals & mining

Past performance is not a reliable indicator of future results

Performance (Net of Fees)	1 Mo.	3 Mos.	6 Mos.	1 Yr.	3 Yrs.	5 Yrs.	SI
Institutional, Acc (%)	2.76	3.97	10.13	12.95	-6.39	-1.37	-0.61
Institutional, Inc (%)	2.63	3.86	9.97	12.84	-6.44	-1.40	-0.63
Benchmark (%)	2.75	3.96	11.28	15.42	-5.59	-1.17	_

Past Performance is not a guarantee or reliable indicator of future results and no guarantee is being made that similar returns will be achieved in the future.

Performance (Net of Fees)	May'2019- May'2020	May'2020- May'2021	May'2021- May'2022	May'2022- May'2023	May'2023- May'2024
Institutional, Acc (%)	-0.58	14.45	-23.90	-4.57	12.95
Institutional, Inc (%)	-0.65	14.53	-23.99	-4.51	12.84
Benchmark (%)	-1.41	13.66	-25.00	-2.80	15.42

The following information is additional to, and should be read only in conjunction with, the calendar year performance data presented below.

Calendar Year (Net of Fees)	2020	2021	2022	2023	YTD
Institutional, Acc (%)	5.20	-10.31	-14.01	0.45	8.28
Institutional, Inc (%)	5.20	-10.32	-13.98	0.42	8.11
Benchmark (%)	4.94	-11.05	-15.09	4.76	9.08

Current MIFID legislation prevents us from reporting performance data for funds with less than a 12 month track record. The benchmark is the J.P. Morgan JACI Non-Investment Grade Index

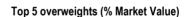
All periods longer than one year are annualised. SI is the performance since inception.

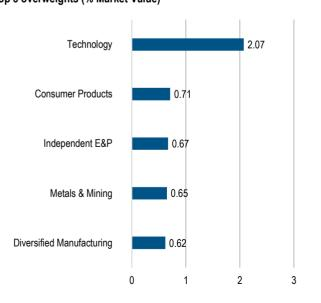
The fund is considered to be actively managed in reference to the below benchmark as further outlined in the prospectus and key investor information document/key information document.

The J.P. Morgan JACI Non-Investment Grade Index comprises fixed rate US Dollar-denominated high yield bonds issued by Asia sovereigns, quasi-sovereigns, banks and corporates. The existing JACI Non-IG contains both fixed and floating rate bonds issued by Asia-domiciled entities having a nominal outstanding of at least US\$150 million and more than one year to maturity.

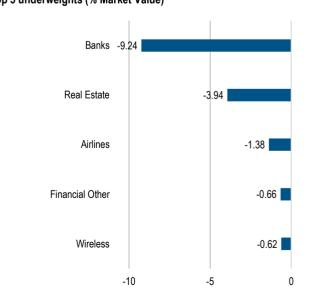
MONTH IN REVIEW

- Asia high yield returned 2.75% in May and brought YTD returns to 9.08%. The strong performance in May was primarily driven by China property developers and industrials. The China HY property and industrial sectors have shown strong performance YTD, in part driven by positive momentum due to equity strength and broader sentiment improvements towards stabilizing growth and policymakers' determination and easing support towards stabilizing the property sector. However, we continue to expect property sales recovery to be a gradual process given still weak homebuyers' confidence
- Credit spreads are now tighter across the board and all major DM equity indices rallied in May. In the US, annual inflation eased
 to 3.4% in April, and a modestly weaker labour market was well-received by investors. But, towards the end of the month, the rally
 lost a bit of steam as robust GDP data and hawkish remarks from Fed officials dampened expectations for rate cuts. Looking
 beyond volatile macro data, investors continued to foresee more benign outcomes on the back of looming rate cuts, a relatively
 soft landing, productivity gains from Al and potentially receding geopolitical risks
- Given the highly dynamic situation, we continue to monitor and take actions where we see opportunities. We believe rigorous risk management and careful security selection will be crucial for investors in the region. We continue to believe that active management is especially important during this fast-moving cycle where dislocations are likely and capturing resulting opportunities can be key to producing alpha.





Top 5 underweights (% Market Value)



Source: PIMCO Source: PIMCO

PIMCO ASIA HIGH YIELD BOND FUND I MONTHLY COMMENTARY I AS OF 31 MAY 2024

PORTFOLIO POSITIONING

We expect performance in Asia high yield to be uneven with differentiation in fundamentals likely to continue, highlighting the importance of active credit selection. We continue to maintain a focus on a high quality and diversified portfolio, and choose to not stretch for yields. The Fund focuses on sectors with stronger long-term growth potential and more attractive relative value.

We remain selective and focused on bottom-up credit selection. We are constructive on the Macao gaming and India renewable energy sectors due to the continued recovery and policy tailwinds. We continue to be underweight China banks and LGFVs, and select Asian financials, partly due to relatively tight valuations, and are finding better value in other global financial credits. We are maintaining a cautious and selective stance towards the China property sector. One key challenge facing the sector is how to revive sentiment for the property market. An overall improvement in income expectations and property easing is needed to stabilize the property market. We continue to rely on the insights and top picks of our credit research analysts and expect to maintain a selective and up-in-quality approach. We are reducing asymmetric risk and closely monitoring concentrations.

Fund Statistics

Effective Duration (yrs)	2.29
Benchmark Duration (yrs)	2.63
Current Yield (%)⊕	7.32
Estimated Yield to Maturity (%) $^\oplus$	8.86
Annualised Distribution Yield (%)†	8.23
Average Coupon (%)	5.74
Effective Maturity (yrs)	4.46
Estimated Yield to Maturity (%)⊕ Annualised Distribution Yield (%)† Average Coupon (%)	8.86 8.23 5.74

OUTLOOK AND STRATEGY

In our latest secular outlook, Yield Advantage, we highlight a renewed focus on public fixed income markets, which we believe are poised to generate competitive returns and lower risk compared with other asset classes. The post-pandemic inflation shock and subsequent central bank rate-hiking cycle reset bond yields sharply higher. Today's yields and a stabilizing inflation outlook are enabling bonds to reassert their fundamental advantages in portfolios

We continue to expect Asia's growth-inflation dynamics to diverge from the rest of the world, but the outlook for each economy varies. We believe economic growth in many Asian markets will remain resilient. Amid, more supportive economic and monetary environment, emerging market debt and Asia credit continues to be an attractive source of carry and diversification. Overall, we see opportunities in Asia credit for investors who employ an active and selective investment approach, such as in economies like Indonesia and India.

We expect China's growth to continue slowing without stalling. Notably, China is re-globalizing. Its new growth model, focused on production and infrastructure to counterbalance a property sector collapse, is driving a rise in manufacturing exports. This pivot requires reevaluating China's role in the global economy, impact on commodity, inflation, and integration into the global financial order

Asia credit spread and yield remains attractive, but there could potentially be more volatility ahead. With a current spread over Treasuries (SOT) of 699bps, Asia HY continues to trade relatively wide with a 372bps and 324bps premium over U.S. and global high yield respectively.



PIMCO ASIA HIGH YIELD BOND FUND | MONTHLY COMMENTARY | AS OF 31 MAY 2024

The credit quality of a particular security or group of securities does not ensure the stability or safety of an overall portfolio. The Quality ratings of individual issues/issuer are provided to indicate the credit worthiness of such issues/issuer and generally range from AAA or Aaa (inghest) to D or C (lowest) for S&P and Moody's respectively.

The JACI Non-Investment Grade Index tracks total returns for US dollar-denominated bonds issued by Asia sovereign, quasi-sovereign and corporate borrowers. Countries covered are Bangladesh, China, Hong Kong, India, Indonesia, Malaysia, Macau, Mongolia, Pakistan, The Philippines, Taiwan, Thailand, Singapore, South Korea, Sri Lanka and Vietnam. The existing JACI Non-IG contains both fixed and floating rate bonds issued by Asia-domiciled entities having a nominal outstanding of at least US\$150 million and more than one year to maturity. Emerging Markets (EM).

[®] Yields reported gross of fees, the deduction of which will reduce the yield. Yields are reported in the base currency of the fund and are not specific to the share class. The current yield illustrates the income investors could get from the portfolio as a percentage of market value of the securities assuming a holding period of one year. The current yield does not take into account the future cash flows of bonds, but rather is a snapshot of the income in the portfolio as a percentage of market value of the securities assuming a holding period of one year. The current yield does not take into account the future cash flows of bonds, but rather is a snapshot of the income in the portfolio as a percentage of market value of the security held in the Fund on a market weighted basis. PIMCO sources account the future cash flows of bonds, but rather is a snapshot of the income in the portfolio Analytics database, PIMCO sources the securitys yield to maturity from PIMCOs Portfolio Analytics database, PIMCO sources the securitys yield to maturity from Bloomberg. When not available in either database, PIMCO will assign a yi

Marketing Communication: This is a marketing communication. This is not a contractually binding document and its issuance is not mandated under any law or regulation of the European Union or the United Kingdom. This marketing communication does not include sufficient detail to enable the recipient to make an informed investment decision. Please refer to the Prospectus of the UCITS and to the KIID/KID before making any final investment decisions.

For professional use only Per the information available to us you fulfill the requirements to be classified as professional clients as defined in the MiFiD II Directive 2014/65/EU Annex II Handbook. Please inform us if otherwise. The services and products described in this communication are only available to professional clients as defined in the MiFiD II Directive 2014/65/EU Annex II Handbook and its implementation of local rules and as defined in the Financial Conduct Authoritys Handbook. This communication is not a public offer and individual investors should not rely on this document. Opinion and estimates offered constitute our judgment and are subject to change without notice, as are statements of financial market trends, which are based on current market conditions. We believe the information provided here is reliable, but do not warrant its accuracy or completeness.

For qualified investor use only Per the information available to us you fulfill the requirements to be classified as professional clients as defined by the Swiss Collective Investment Schemes Act of 23 June 2006 ("CISA"). Please inform us if otherwise. The information provided herein does not constitute an offer of the product incorporated in Ireland, in Switzerland pursuant to the Swiss Federal Law on Financial Services ("FinSA") and its implementing ordinance. This is solely an advertisement pursuant to FinSA and its implementing ordinance for the product. Swiss representative and paying agent: BNP PARIBAS, Paris, Zurich branch, Selnaustrasse 16, 8002 Zurich, Switzerland. The prospectus, articles of association, Key Information Document(s) and annual and semi-annual financial reports of the product may be obtained free of charge from the Swiss representative.

Additional Information/Documentation A Prospectus is available for PIMCO Funds and UCITS Key Investor Information Documents (KIIDs) (for UK investors) and Packaged retail and insurance-based investment products (PRIIPS) key information document (KIDs) are available for each share class of each the sub-funds of the Company. The Company's Prospectus can be obtained from www.fundinfo.com and is available in English, French, German, Italian, Portuguese and Spanish. The KIIDs and KIDs can be obtained from www.fundinfo.com and are available in one of the official languages of each of the EU Member States into which each sub-fund has been notified for marketing under the Directive 2009/66/EC (the UCITS Directive). In addition, a summary of investor rights is available from www.pimco.com. The summary is available in English. The sub-funds of the Company are currently outfield for marketing into a number of EU Member States under the UCITS Directive. PIMCO Global Advisors (Ireland) Limited can terminate such notifications for any share class and/or sub-fund of the Company at any time using the process contained in Article 93a of the UCITS Directive.

Benchmark: Unless referenced in the prospectus and relevant key investor information document/key information document, a benchmark or index in this material is not used in the active management of the Fund, in particular for performance comparison purposes. Where referenced in the prospectus and relevant key investor information document/key information document a benchmark may be used as part of the active management of the Fund including, but not limited to, for duration measurement, as a benchmark which the Fund seeks to outperform, performance comparison purposes and/or relative VaR measurement. Any reference to an index or benchmark in this material, and which is not referenced in the prospectus and relevant key investor information document / key information document, is purely for illustrative or informational purposes (such as to provide general financial information or market context) and is not for performance comparison purposes. Please contact your PIMCO representative for further details.

Correlation: As outlined under "Benchmark", where disclosed herein and referenced in the prospectus and relevant key investor information document / key information document, a benchmark may be used as part of the active management of the Fund. In such instances, certain of the Fund's securities may be components of and may have similar weightings to the benchmark and the Fund may from time to time show a high degree of correlation with the performance of any such benchmark. However the benchmark is not used to define the portfolio composition of the Fund and the Fund may be wholly invested in securities which are not constituents of the benchmark. Investors should note that a Fund may from time to time show a high degree of correlation with the performance of one or more financial indices not referenced in the prospectus and relevant key investor information document / key information document. Such correlation may be coincidental or may arise because any such financial index may be representative of the asset class, market sector or geographic location in which the Fund is invested or uses a similar investment methodology to that used in managing the Fund.

PERFORMANCE AND FEES
Past performance is not a guarantee or a reliable indicator of future results. The "gross of fees" performance figures, if included, are presented before management fees and custodial fees, but do reflect commissions, other expenses and reinvestment of earnings. The "net of fees" performance figures reflect the deduction of ongoing charges. All periods longer than one year are annualized. Investments made by a Fund and the results achieved by a Fund are not expected to be the same as those made by any other PIMCO-advised Fund, including those with a similar name, investment objective or policies. A new or smaller Fund's performance may not represent how the Fund is expected to or may perform in the long-term. New Funds have limited operating histories for investors to evaluate and new and smaller Funds may not attract sufficient assets to achieve investment and trading efficiencies. A Fund may be forced to sell a comparatively large portion of its portfolio in cash due to significant share purchases for cash, in each case when the Fund otherwise would not seek to do so, which may adversely affect performance.



PIMCO ASIA HIGH YIELD BOND FUND | MONTHLY COMMENTARY | AS OF 31 MAY 2024

Outlook: Statements concerning financial market trends or portfolio strategies are based on current market conditions, which will fluctuate. There is no guarantee that these investment strategies will work under all market conditions or are appropriate for all investors and each investor should evaluate their ability to invest for the long term, especially during periods of downturn in the market. Outlook and strategies are subject to change without notice.

ESG Category Article 6 Funds: Article 6 funds do not have sustainable investment as its objective, nor do they promote environmental and/or social characteristics. While such funds integrate sustainability risks into its investment policy (as further outlined in the Prospectus) and this integration process forms part of the investment level due diligence of the fund, ESG information is not the sole or primary consideration for any investment decision with respect to the fund.

ESG capabilities information provided are for informational purposes only. As the Fund is actively managed and does not promote environmental or social characteristics, the climate related holdings are not static and may vary considerably overtime.

PIMCO GIS Funds: Global Investors Series plc is an open-ended investment company with variable capital and with segregated liability between Funds incorporated on 10 December, 1997 and is authorised in Ireland by the Central Bank as an undertaking for collective investment in transferable securities pursuant to the European Communities (Undertakings for Collective Investment in Transferable Securities) Regulations, 2011 (S.I. No. 352 of 2011) as amended. The information is not for use within any country or with respect to any person(s) where such use could constitute a violation of the applicable law. The information contained in this communication is intended to supplement information contained in the prospectus for this Fund and must be read in conjunction therewith. Investors should consider the investment objectives, risks, charges and expenses of these Funds carefully before prospectus carefully before you invest or send money. Past performance is not a guarantee or a reliable indicator of future results and no guarantee is being made that similar returns will be achieved in the future. Returns are net of fees and other expenses and include reinvestment of dividends. The performance data represents past performance and investment return and principal value will fluctuate so that the PIMCO GIS Funds shares, when redeemed, may be worth more or less than the original cost. Potential differences in performance figures are due to rounding. The Fund may invest in non-U.S. or non-Eurozone securities which involves potentially higher risks including non-U.S. or non-Eurozone securities which involves potentially higher risks including non-U.S. or non-Eurozone securities which involves potentially higher risks including non-U.S. or non-Eurozone securities which involves potentially higher risks including non-U.S. or non-Eurozone securities which involves potentially higher risks including non-U.S. or non-Eurozone securities which involves potentially higher risks including non-U.S. or non-Eurozone securities which i

Investment Restrictions - In accordance with the UCITS regulations and subject to any investment restrictions outlined in the Fund's prospectus, the Fund may invest up to 100% of its net assets in different transferable securities and money market instruments issued or guaranteed by any of the following: OEOD Governments (provided the relevant issues are investment grade), Government of Singapore, European Investment Bank, European Bank for Reconstruction and Development, International Finance Corporation, International Monetary Fund, Euratom, The Asian Development Bank, European Central Bank, Council of Europe, Eurofima, African Development Bank, International Bank for Reconstruction and Development (The World Bank), The Inter American Development Bank, European Union, Federal National Mortgage Association (Fannie Mae), Federal Home Loan Mortgage Corporation (Freddie Mac), Government National Mortgage Association (Ginnie Mae), Student Loan Marketing Association (Sallie Mae), Federal Home Loan Bank, Federal Farm Credit Bank, Tennessee Valley Authority, Straight-A Funding LLC, Government of the People's Republic of China, Government of Brazil (provided the issues are of investment grade), Government of India (provided the issues are of investment grade).

PIMCO Europe Ltd (Company No. 2604517, 11 Baker Street, London W1U 3AH, United Kingdom) is authorised and regulated by the Financial Conduct Authority (FCA) (12 Endeavour Square, London E20 1JN) in the UK. The services provided by PIMCO Europe Ltd are not available to retail investors, who should not rely on this communication but contact their financial adviser. Since PIMCO Europe Ltd services and products are provided exclusively to professional clients, the appropriateness of such is always affirmed. PIMCO Europe GmbH (Company No. 19085, Seidistr. 24-24a, 80335 Munich, Germany), PIMCO Europe GmbH (Company No. 19085, Seidistr. 24-24a, 80335 Munich, Germany), PIMCO Europe GmbH (Company No. 19085, Seidistr. 24-24a, 80335 Munich, Germany), PIMCO Europe GmbH (Company No. 19085, Seidistr. 24-24a, 80335 Munich, Germany), PIMCO Europe GmbH (Company No. 19085, Teland), PIMCO Europe GmbH Irish Branch (Company No. 19085, 19087), PIMCO Europe GmbH (Company No. 19087), PIMCO (Company No. 19087)